
The walls of your maze should use custom textures. This means gathering images from CGTextures.com or any other source and modifying them with PhotoShop to make them original. Two textures are generated: Diffuse and Normal Map.

1. In PhotoShop create your new "texture" following the proper parameters - TARGA, RGB, and a Power of Two (typically 32, 64, 128, 256, 512, or 1024)



Original image



Finished material on wall in UDK.





Image copied & flipped to lengthen. Detail floor and ceiling cornices added. Color shifted.



Balck and white copy made to use as basis for Normal Map



**Normal Map**