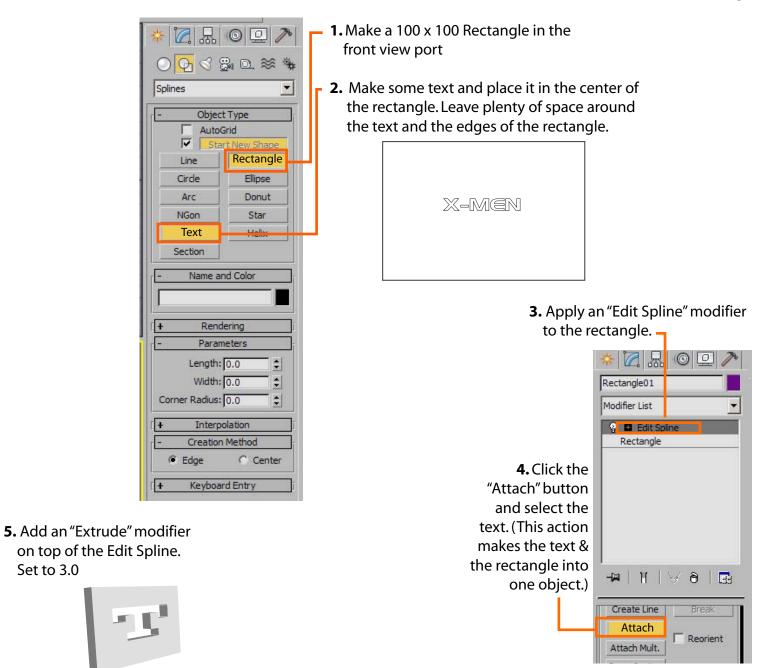


Making "Negative" Text

Negative text is text that is cut out of larger mesh.

* 🛛 🗛 💿 🖵 🥕 Rectangle01 Modifier List -Extrude 😨 🖪 Edit Spline Rectangle - 🍽 🛛 🕹 🛛 🔁 Parameters \$ Amount: 3.0 + Segments: 1 Capping

Set to 3.0



Page 1

TERMINATOR



Setting Up the Volume Light Effect

3D Modeling & Animation

Volume lighting refers to the effect of "seeing the light as it passes through space", as in a movie theater when you can see the beams of lights as they come through the projectionists booth. Volume lights add a degree of realism to your scenes and are easy to set up.

- 🗆 ×

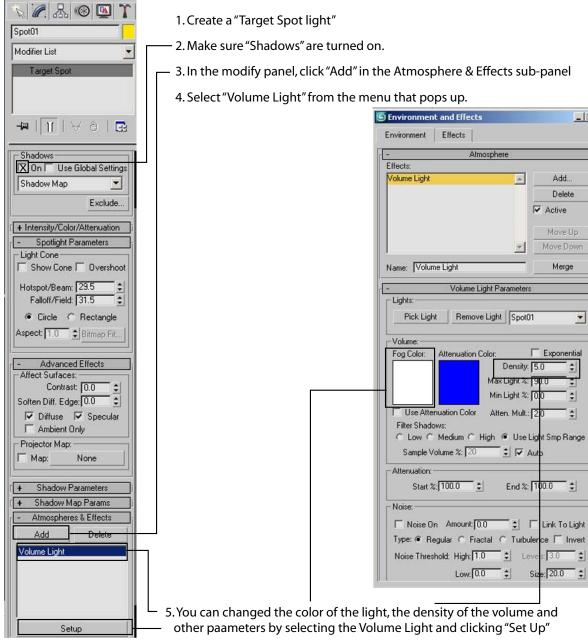
Add.

Delete

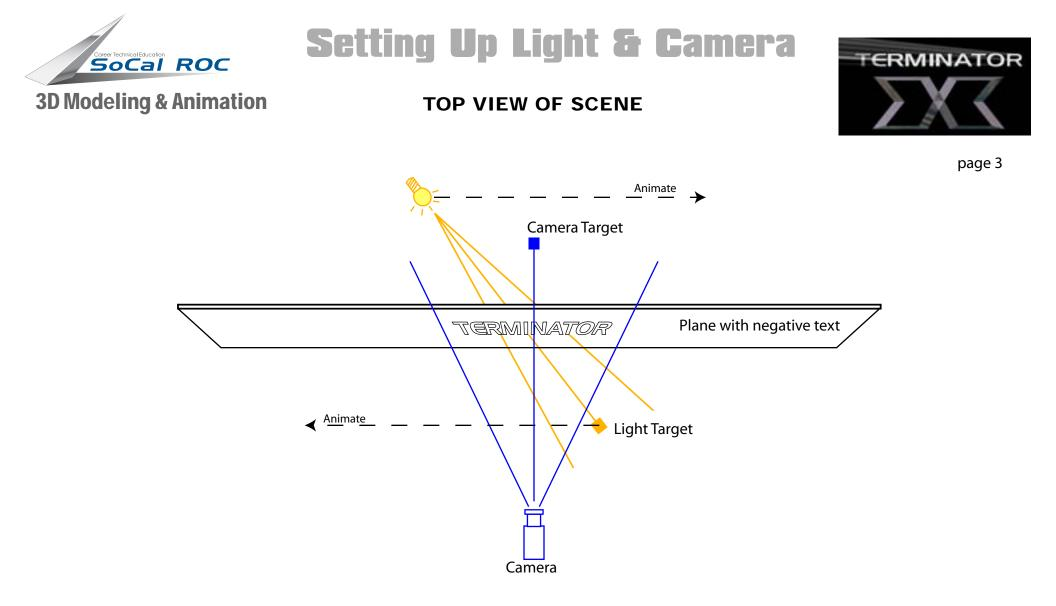
Move Up

Merge

-



Page 2



- **1.** Set the camera in front of the plane. Set t's target behind the plane
- 2. Set the "Volume Light" behind the plane and to one side, with its' target directed to the other side.
- 3. Make sure "Shadows" are set on the Light parameters. Set shadow type to "Shadow Map".
- **4** Animate the light left to right and the lights' target right to left