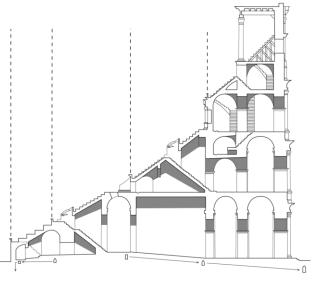
Roman Colosseum

One of the great architectural masterpieces of all time, the Roman Colosseum



* Z R O P >

✓ Cap End

XYZ

Shape 1

Modifier List

1. There is a copy of this image on the class website. Copy and paste it into Adobe Illustrator.


Use the "Pen Tool" to trace it as closely as possible.

Note that the inner archways can be shaped more easily in 3D Max using the "Fillet" tool in the "Edit Spline" modifier.





New Skills: Adobe Illustrator Pen Tool, Edit Spline & Fillet,

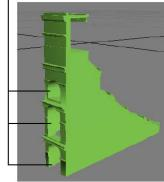


8.0 file.

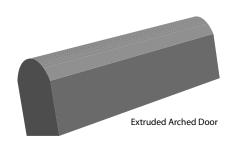
3. Open 3D Max and "import" this file

4. Set the "Pivot Point" and "Lathe" the spline 6 degrees with 6 segemnts as shown.

> 5. Use the Line tool to draw an arched door. Extrude & Proboolan.

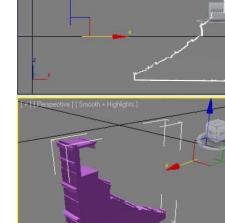








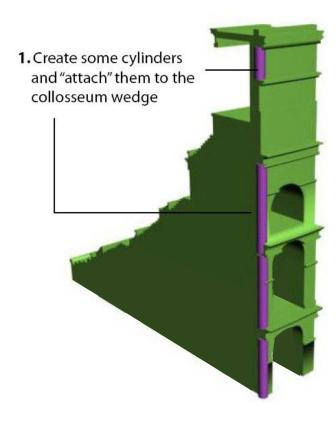
Arched Door Shape






Roman Colosseum

New Skills - Arrays





2. Open the "Array" panel and use the settings in the diagram below.

